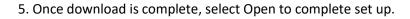
How to Download Google Duo

This example was created using an iPhone, so your screens may differ slightly.

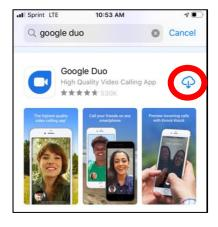
- 1. Select App Store on your smart phone.
- 2. Search for Google Duo.

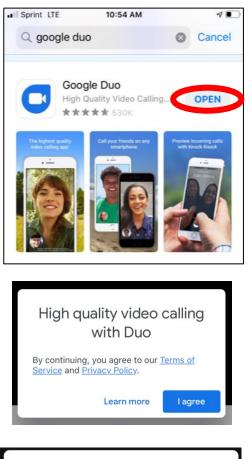
3. Select icon to download to your device. This is circled in red above.

4. To download you may need to enter a personal password to allow the download to happen.



- 6. Now follow the prompts as they appear. (See steps 7-11)
- 7. High quality video calling with Duo, select I agree.
- 8. Get started, select Give access.



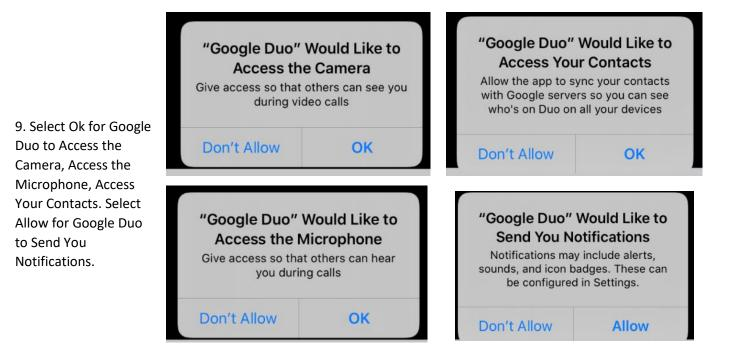


Get started

To make video calls, give access to your microphone, camera and contacts. Plus let Google Duo send you notifications so that you know when someone is calling.

Leai	n n	nor	
LCUI			-

Give access



Veri	fy your nu	mber		rification c	~
Your conta	cts will video call y phone number.	ou using your	Please ty	pe the verification to +1 701-367-192	۱C
across Google	ow your number ca services. Duo will s sage; carrier rates i	send you a one-			
across Google	services. Duo will s	send you a one- may apply.	1	2 ^BC	Γ
across Google time SMS mes	services. Duo will sage; carrier rates r	Next	1 4 0H1		
across Google time SMS mess 1	services. Duo will sage; carrier rates i	Next	4	<u>авс</u> 5	

?

6 мно 9 WXYZ $\langle \times \rangle$

10. Input your phone number, select next.

11. Input your verification code which will be sent by text to the phone number provided in step 10.

You are now ready to use Google Duo!

If you have any questions please contact Building Codes at 218-299-5424.